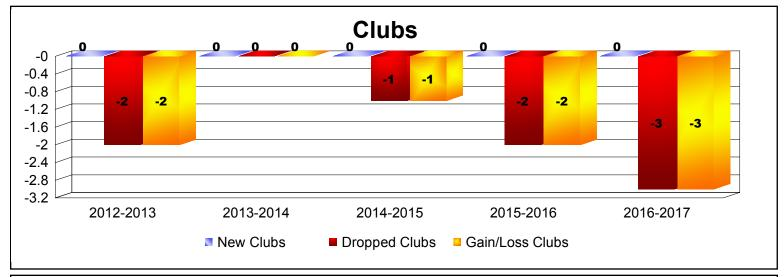
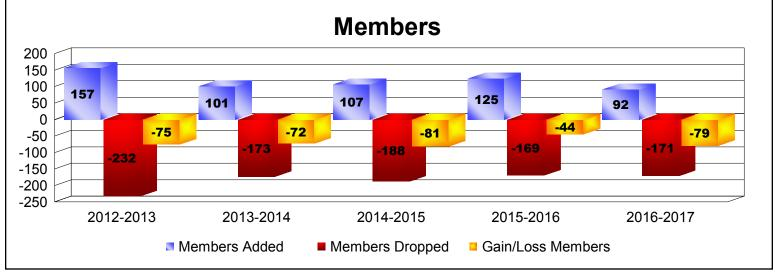
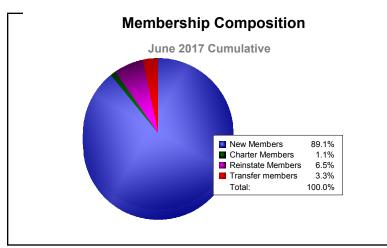
District 25 D

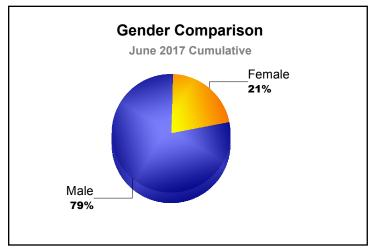
As of June 2017 Cumulative

Year	New Clubs	Dropped Clubs	Gain/ Loss Clubs	New Members	Charter Members	Reinstate Members	Transfer Members	Total Member Added	Total Members Dropped	Gain/ Loss Members
2012-2013	0	-2	-2	140	0	9	8	157	-232	-75
2013-2014	0	0	0	92	0	8	1	101	-173	-72
2014-2015	0	-1	-1	94	0	9	4	107	-188	-81
2015-2016	0	-2	-2	115	2	6	2	125	-169	-44
2016-2017	0	-3	-3	82	1	6	3	92	-171	-79
Average	0	-2	-2	105	1	8	4	116	-187	-70









MBR0065 Page 1 of 1 7/21/2017 12:48:41PM